

St. Joseph's College For Women (Autonomous) Visakhapatnam - 530004

(NAAC Reaccredited & ISO 9001:2015, 14001:2015 Certified)



7.1.6(3) Carbon Foot Print Energy

CERTIFICATE OF COMPLETION

This is to certify that

St. Joseph's College for Women (Autonomous)

has successfully completed CARBON FOOTPRINT & ENERGY AUDIT

The study was completed by Rekhapalli Environmental Solutions & Technologies Pvt Ltd

RAVIRao ...

Dr Rekhapalli Srinivasa Rao

Green, Eco & Energy Lead Auditor Certified ISO-14001 Auditor



Issued by Rekhapalli Environmental Solutions & Technologies Pvt Ltd April 2023

Carbon Footprint and Energy Audit



St. Joseph's College for Women

(Autonomous)

Gnanapuram, Visakhapatnam, Andhra Pradesh,

India

S.no Contents	Page No.
01 Acknowledgement	04
02 Executive Summary	05
03 Carbon footprint & Opportunitie	s 07
04 Energy efficiency	15
05 Conclusion	22

Acknowledgements

REST Pvt Ltd



12 April 2023

Dr Rekhapalli Srinivasa Rao Green, Eco & Energy Lead Auditor Certified ISO-14001 Auditor

Carbon Footprint & Energy Audit

The REST Pvt Ltd acknowledges with thanks the cooperation extended to our team for completing the study at St. Joseph's College for Women (SJCW).

The interactions and deliberations with SJCW team were exemplary and the whole exercise was thoroughly a rewarding experience for us. We deeply appreciate the interest, enthusiasm, and commitment of SJCW team towards environmental sustainability.

We are sure that the recommendations presented in this report will be implemented and the SJCW team will be further improving their environmental performance.

Kind regards

Your sincerely

RAVERAD

Dr Rekhapalli Srinivasa Rao Green, Eco & Energy Lead Auditor Certified ISO-14001 Auditor REST Pvt Ltd

Executive Summary

The growth of countries across the world is leading to increased consumption of natural resources. There is an urgent need to establish environmental sustainability in every activity we do. In a modern economy, environmental sustainability will play a critical role in the very existence of an organization.

An educational institution is no different. Built environment, especially an educational institution, has a considerable footprint on the environment. Impact on the environment due to energy consumption, water usage and waste generation in an educational institute is prominent. Therefore, there is an imminent need to reduce the overall environmental footprint of the institution.

As an Institution of higher learning, St. Joseph's College for Women (SJCW) firmly believes that there is an urgent need to address the environmental challenges and improve their environmental footprint.

True to its belief, SJCW has installed solar powered panels and maximum installed LED lights, REST Pvt Ltd team encourages SJCW team for their willingness towards green energy.

Keeping SJCW work in towards green energy, we recommend the following to be taken by the competent team at SJCW:

Work towards achieving carbon neutrality: INDC emphasizes creating an additional carbon sink of 2.5 to 3 billion tonnes of CO2 equivalent through additional forest and tree cover by 2030. SJCW's carbon emission for the year 2022-23 is >250MT CO2. SJCW should focus on energy efficiency, renewable energy, and carbon sequestration as tools that will enable them to offset the present carbon emissions and achieve carbon neutrality.


Installation of solar rooftop: Renewable energy plays a very important role in improving the environmental footprint of an organization. By increasing the share of renewable energy in SJCW's energy portfolio, the overall carbon footprint of the

college can be reduced. The roof area available at SJCW is around 50,197 sq.ft. on roof top. For the available area, roof top already installed 40 kWp of solar PV. As an initial step already installed 40kVA, SJCW could look at installing additional 25kWp of solar PV which can generate 40,500 units per year. Still the renewable share will also reduce the 33 MT CO2e. For the current assessment year power consumption to reduce, roof top can be utilized for solar power to expand.

Increase the operating power factor: Presently, based on the energy bills, it is understood that the institution maintains a power factor of 0.85. Since the institution pays electricity bills for the KVAH consumed, the lower the power factor, higher is the energy bill for the same KWH consumption. It is recommended to install capacitor banks to improve the power factor and save energy bill. SJCW can save up to Rs. 20,000 per month.

Improve energy efficiency of the college: It is recommended to adopt latest energy efficient technologies for reducing energy consumption in fans, lighting, and air conditioners. We recommend the following projects to be implemented in long term goals:

- Replace conventional 75W ceiling fans with energy efficient BLDC fans of 30W
- Install air conditioners energy savers to save energy in split air conditioners
- Replace all conventional tube lights with LED lamps



Carbon Footprint and Energy Audit

St. Joseph's College for Women (SJCW) and REST Pvt Ltd are working together to identify opportunities for improvement in energy efficiency and carbon reduction. This report highlights all the potential proposals for improvement through the audit and analysis of the data provided by SJCW for lighting, air conditioning, ceiling fans, and biogas potential.

The report also details the carbon emissions from college operations. For carbon emissions, scope 1 and scope 2 emissions are calculated from the data submitted by SJCW. The report emphasizes the GHG emission reduction potential possible through a reduction in power consumption.

Submission of Documents

"Carbon footprint and energy audit at SJCW was carried out with the help of data submitted by SJCW team. SJCW team was responsible for collecting all the necessary data and submitting the relevant documents to REST Pvt Ltd for the study.

Note

Carbon footprint and energy audit are based on the data provided by SJCW team and discussions the REST Pvt Ltd team had with SJCW team. The scope of the study does not include the exclusive verification of various regulatory requirements related to environmental sustainability.

REST Pvt Ltd has the right to recall the study if it finds (a) major violation in meeting the environmental regulatory requirements by the location and (b) occurrence of major accidents, leading to significant damage to ecology and environment.

DG Set Stack

Installation of stack as per norms

Every Organization will be equipped with a backup power or power generating devices in the absence of normal power supply. A stack of reasonable height be constructed to the DG sets to eliminate the smoke and the gases from the DG sets.

Diesel Generator exhaust stack height should be increased to as per the below calculation.

Exhaust stack height: In order to dispose exhaust above building height, minimum exhaust stack height should be, as per latest CPCB/ local pollution control board norms.

For DG set below 800 kW

 $H = h + 0.2 x \sqrt{kVA}$

Where H = height of exhaust stack h = height of building.

For DG set above 800 kW - Minimum 30 meter

In case building height is more than 30 meter

Stack Height = Building height + minimum 6 meter.

Note: Exhaust stack height should be considered of maximum value of the above.





Opportunities for improvement

As a part of the overall environmental improvement study at SJCW, carbon footprint calculations were also carried out. The objective of calculating the carbon footprint of the campus is find the present level of emissions from campus operation and what initiatives that the SJCW can take to offset the emissions. By offsetting the emissions, the college can become carbon neutral in the future by adopting energy efficient processes, increase in renewable energy share and tree plantation.

Carbon footprint calculations:

To help delineate direct and indirect emission sources, improve transparency, and provide utility for different types of organizations and different types of climate policies and business goals, three "scopes" (scope 1, scope 2, and scope 3) are defined for GHG accounting and reporting purposes.

For calculating carbon footprint of the campus, Scope 1 & Scope 2 emissions are being considered. Since day scholars use college provided transportation and hostelers stay in campus, Scope 1 and Scope 2 are the highest contributor to overall emissions. For this reason, Scope 3 is not being calculated.

Scope 1: Direct GHG Emissions

Direct GHG emissions occur from sources that are owned or controlled by the institution, for example, emissions from combustion in owned or controlled DG sets, canteen, vehicles, etc.; emissions from chemical production in owned or controlled process equipment. Direct CO2 emissions from the combustion of biomass shall not be included in scope 1 but reported separately.

SJCW Scope 1 emissions for 2022-23:

Sources of Scope 1 emissions in SJCW:

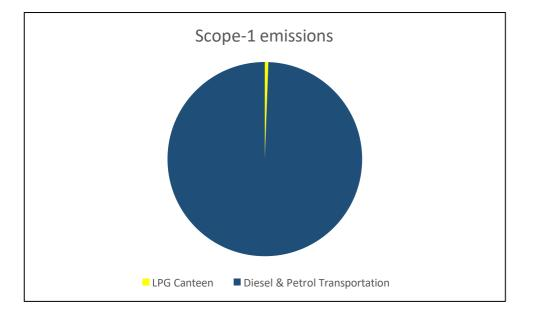
1) Diesel used for college-owned transportation including Diesel consumption for the generator, 76,780 litres

2) LPG used for canteen: 40cylinders/year

Scope-1 Emissions

			Activity		CO2 eq. emissions
S.no	Fuel Type	Description	data	Units	(Tons)
1	LPG	Canteen	0.4	MT	1.2
2	Diesel & Petrol	Transportation	76.78	KL	203.467

Total Scope-1 emissions for SJCW = 204.7 tons (for year 2022-23)



Scope 2: Electricity Indirect GHG Emissions

Scope 2 accounts for GHG emissions from the generation of purchased electricity consumed by SJCW is 55822 units. Purchased electricity is defined as electricity that is purchased or otherwise brought into the organizational boundary of the institution. Scope 2 emissions physically occur at the facility where electricity is generated.

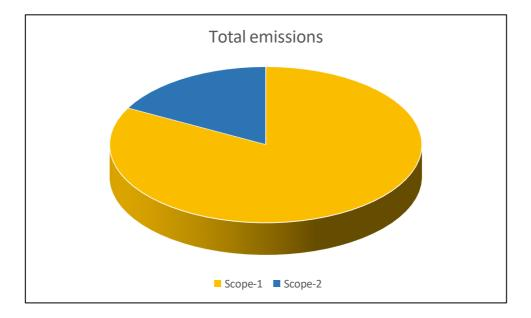
SJCW Scope 2 emissions for 2023: Electricity purchased from grid is 55822 units.

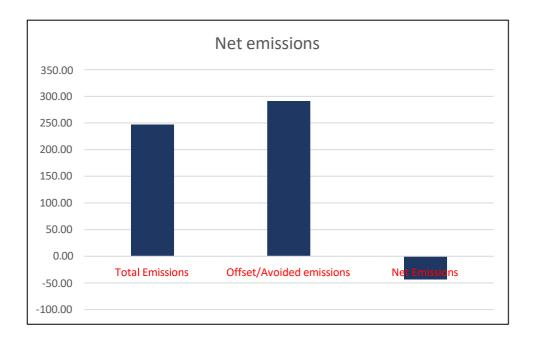
Scope-2 Emissions		
Electricity Purchased from grid	42	MT CO2 eq.

Scope-1	204.67	MT CO2 eq
Scope-2	42.6	MT CO2 eq
Total	247.25	MT CO2 eq

Reduction	CO2 from plants	3709	66.76	tons CO2
Reduction	CO2 from Solar power	40	224	tons CO2

Total	Offset/Avoided	Net
Emissions	emissions	Emissions
247.25	290.76	-43.5





Develop a roadmap to increase contribution of renewable energy in the overall energy consumption

To have a continued focus on increasing renewable energy utilization to 100% which will also lead to reduction in GHG emissions, it is suggested to develop a detailed roadmap on RE utilization. The road map should broadly feature the following aspects

- Renewable energy potential of SJCW and the maximum offset that can be achieved at SJCW
- Percentage substitution with renewable energy that SJCW wants to achieve in a specified time frame

Key tasks that need to be executed to achieve the renewable energy target

- Specific financial break up for each of the projects highlighting the amount required, available and the utilization status as on date
- A regular review mechanism to ensure progress along the lines of the roadmap should be framed
- The roadmap should also highlight important milestones/key tasks, anticipated bottle SJCW & proposed

Renewable energy roadmap should be used as a base to frame GHG emissions reduction target

It is suggested to use the developed renewable energy roadmap to correlate the GHG reduction that each of the renewable energy project will achieve. This approach will provide a base to set targets for reduction in GHG emissions. The action plan for renewable energy will shoulder the action plan for GHG emissions reduction and work towards achieving carbon neutrality.

Explore the option of other onsite and offsite renewable energy projects

The renewable energy field has been witnessing many private investors due its increased market demand and attractive policies in many states. There are Renewable Energy Independent Power Producers (RE IPPs) who have installed RE based power plants like wind, small hydro and solar PV.

SJCW can consider having a long-term power purchase agreement with these RE IPPs in purchasing fixed quantity of power for a period of 5 to 10 years.

"Evolve a system to monitor the implementation of various GHG mitigation opportunities SJCW has an action plan to reduce its GHG emissions. SJCW should also evolve a system to monitor the implementation of various GHG mitigation opportunities.

Calculation for Installation of 25 kW of Solar PV in SJCW campus

Renewable energy is one of the important steps to be taken up by the college to reduce their overall carbon footprint. Based on the details provided by SJCW team, The roof area available at SJCW is around 50,197 sq.ft. on roof top. For the available area, roof top already installed 40 kWp of solar PV. As an initial step already installed 40kVA, SJCW could look at installing additional 25kWp of solar PV which can generate 40,500 units per year. Still the renewable share will also reduce the 33 MT CO2e. For the current assessment year power consumption to reduce, roof top can be utilized for solar power to expand.

The existing Solor power contract vendor can be utilized for the expansion of the solor power capacity.

Energy Efficiency

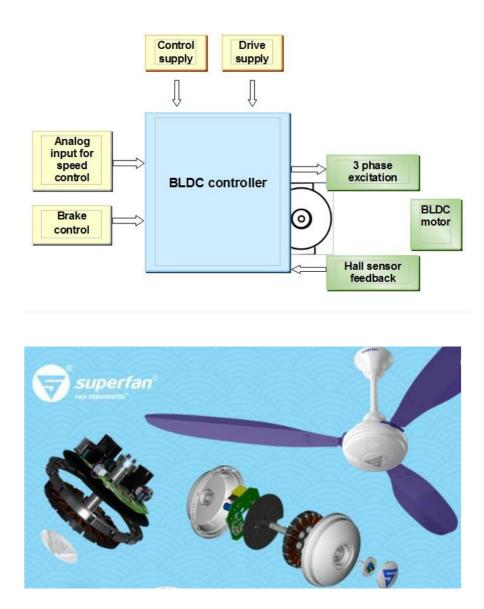
Annual energy consumption of SJCW campus is 55822 units. There are major blocks in the campus which consumes energy for their operation. Major energy consumers are:

- 1. Fans
- 2. Air conditioners
- 3. Lighting

Replacement of Conventional Ceiling Fans with Energy Efficient BLDC Fans

During the Energy Audit at SJCW, a detailed study was carried out to identify the potential for replacing the existing ceiling fans with BLDC super fans. There is 18kW power consumption by 300 fans operating in SJCW campus.

Instead of conventional ceiling fans, latest technology BLDC fans which consume only 30W can be installed in the newly constructed building. A brushless DC (BLDC) motor is a synchronous electric motor powered by direct-current (DC) electricity and having an electronic commutation system, rather than a mechanical commutator and brushes. A BLDC motor has an external armature called the stator, and an internal armature called the rotor. The rotor can usually be a permanent magnet. Typical BLDC motor-based ceiling fan has much Letter efficiency and excellent constant RPM control as it operates out of fixed DC voltage. The proposed BLDC motor and the control electronics operate out of 24V DC through an SMPS having input AC which can vary from 90V to 270V. The operational block diagram of a BLDC motor is as follows:



With the replacement of existing ceiling fans with Super Fans the energy consumption is likely to reduce by 55% per fixture. Considering 100 fans being replaced with super-efficient BLDC fans, 3.50 kW can be saved.

Considering the average operating hours to be 2000 and unit cost as Rs.

9.0, the calculations are as follows:

Total power consumption by fans in colle	ege	: $300 \times 60W = 18kW$
No. of fans considered for calculation		: 100 (First cycle of
change)		
Energy consumption per fan	•	60W
Total energy consumption of fans	•	60W X 100 fans =6 kW
Super-efficient BLDC fans energy consum	nptio	on: 30 W
Savings from 70W to 30 W	•	55%
Total savings in fans energy consumption	:	55% of 6kW = 3.3 kW
Savings per year	:	3.3kW x 2000 hrs X Rs. 9.0/unit
	:	Rs. 0.54 Lakhs
Investment	:	Rs. 2, 50,000
	:	55 months

Annual emission reduction potential in case of replacing 50% fans : 6MT CO2

Install Air conditioners energy saver for split air conditioners:

Present status: As per the data obtained from SJCW team, the campus has majorly installed 39 ACs of capacity 25.1kW total power.

Recommendation:

We recommend installing "Airtron", an energy saver that can be installed at every individual unit of AC. The Airtron is the world's most advanced AC SAVER, with all the controls of a Precision AC. The Airtron's dual sensors reference the Room and Coil & Ambient Temp, and uses complex, multiple algorithms in a "closed-loop circuit" to reduce the Compressor Run-Time, to ensure the high savings while maintaining and displaying the Set temperature accurately. The Airtron is

Programmable for geographical location and climate and adapts automatically to changes in season and ambient conditions.

This unique device has been developed on Patent-Published technology and approved by leading MNC'S, PSU'S and Govt. Departments. The Airtron is validated by EESL (Energy Efficiency Services Ltd.), Ministry of Power, Government of India, for 44% savings. The Airtron has been validated on all AC's-Inverters, 5 Star, Splits, Multi-Splits, Packages, ducts, Windows, Cassettes from 1.0 - 20.0 TR, LG Ltd, Videocon Ltd, Tata Communications, L&T, Nestle, Ashok Leyland etc. The AIRTRON comes with a Remote for setting the Room Temperature, and in a Non-Flammable Polycarbonate Enclosure, with SMPS Power Supply, to tolerate w ide Voltage and Current fluctuations, Surges, Spikes and Sags.

In our case, Airtron installation can reduce the energy consumption of each fixture by 15% on a conservative basis. For a total energy consumption, for air conditioners, as 20 units per hour, 3 units per hour can be saved. It is recommended to install Airtron energy saver in a phase wise manner preferably in the batches of 10 units.

Saving Calculation: Considering the operating hours to be 2000 and unit cost as Rs 9.0/-.

- Monetary annual savings : Rs 45,000/-
- Total investment : Rs 80,000/-
- Payback period : 22 months (2 years)

Annual emission reduction potential:4.92 MT CO2



Replacement of conventional tube lights with LED lamps

As per the data submitted, the total number of all the lighting bulbs & fixtures installed are

Power distribution from Lighting				
			Total wattage	
1. Normal bulbs	0	60	0	watts
2. LED bulbs	173	18	3114	watts
3. Normal fixtures	0	60	0	watts
4. LED fixtures	125	18	2250	watts
		Total load	5.364	kW

Under failure replacement policy, all the normal fixtures & lamps can be changed in the first year. Excellent efforts by SJCW in this regards as already replaced all the lights and fixtures with LEDs.

The campus should be keen in harnessing the day lighting available thereby reducing the use of artificial lighting. Based on the occupancy, monitoring should be ensured to reduce excessive consumption of energy.

Major savings in energy through lighting fixtures can be achieved by replacing all the above existing fixtures with LED's meeting the required LUX levels. The LED's being less energy consuming while maintaining the equivalent lux is the more sustainable option. The replacement of lighting fixtures should be done as per failure replacement policy i.e. change the old fixture with LED when it fails

Advantages of LED

• Lower energy consumption: The energy consumption of LEDs is low when compared to the other conventional sources for the same amount of Lumen output.

Performance comparison of different type lights

Type of Lamp	Lumen/Watt	CRI	Life hours
HPSV lamps	90-120	Bad (22-25)	15,000-20,000
Metal Halide lamps	65-100	Good (65-90)	18,000
LED lamps	100-150	Very Good (>80)	10,000-12,000

- High S/P ratio: LEDs have higher scotopic/photopic ratio (S/P ratio). The eye has two primary light sensing cells called rods and cones cones function in day light and process visual information whereas rods function in night light. The cone dominated vision is called photopic and the rod dominated vision is called scotopic. The S/P ratio indicates the measure of light that excites rods compared to the light that excites cones. In office environments, illumination is more effective if the S/P ratio is high as it is under scotopic region. LEDs hence are ideally suited for these applications as they have a high S/P ratio.
- Longer life-time: LEDs have longer life time of around 1,00,000 hours. This is equivalent to 11years of continuous operation or 22 years of 50% operation.
- Faster switching: LED lights reach its brightness instantly upon switching and can frequently be switched on/off without reducing the operational life expectancy.

- Greater durability and reliability: As LEDs are solid-state devices and uses semiconductor material; they are sturdier than conventional sources that use filaments or glass. LEDs can also withstand shock, extreme temperatures and vibration as they don't have fragile materials as components.
- Good Colour Rendering Index (CRI): The colour rendering index, i.e., measure of a light sources' ability to show objects as perceived under sunlight is high for LEDs. The CRI of natural sunlight is 100 and LEDs offer CRI of 80 and above.

LED offers more focused light and reduced glare. Moreover, it does not contain pollutants like mercury. LED technology is highly compatible for solar lighting as low-voltage power supply is enough for LED illumination.

RECOMMENDATIONS:

- Solar power plant capacity should be increased so that it fulfils at least 70% of the electricity requirements.
- Eco-friendly parameters should be included in the purchase of articles and goods for the college campus.
- Installation of sensor-based electrification items like fans, lights etc., can save electricity.
- The awareness should be made among the faculty, students and other employees regarding clean Development Mechanism to reduce consumption of electricity and natural resources.
- It is suggested to install water meter near tube well so as to record each day demand. This will help in assessment and reduction of water consumption in and also saving cost of energy consumed

Conclusion

SJCW has initiated few energy efficiency activities in their campus. While REST Pvt Ltd appreciates the SJCW team for their efforts, we would like to emphasize that opportunity exists further reduce the energy consumption. Installation of renewable energy is to be given major focus. The existing contractor can be used to enhance further capacity of renewable energy without upfront capital investment. We in REST Pvt Ltd are sure that all the recommendations mentioned in the report will be implemented by SJCW team and the overall environmental performance of the campus will be improved.
